
Its intuitive touchscreen interface makes it easy to access patient information. Its LCD widescreen display adds clarity and style. Its elegant design optimizes space without sacrificing features. Most important, élance offers robust and reliable patient-side monitoring wherever it is needed.



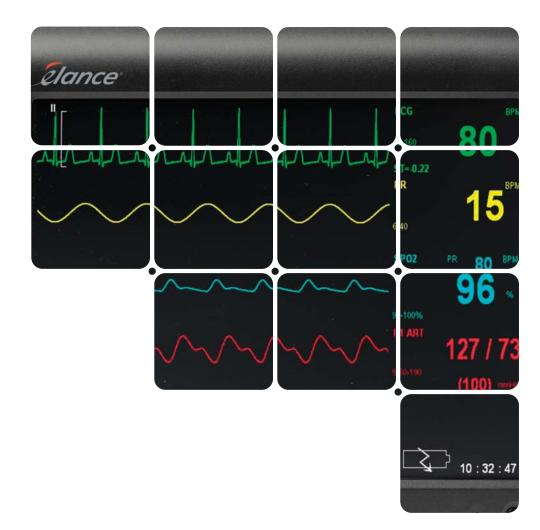




www.ecomed.com.au



35301SE CenterStreetSnoqualmie,Washington98065|T+14253963300|+18005227025+1HarfordeCourt,JohnTateRoad,Hertford,SG137NW,UK|T+44(0)1992507700|F+44(0)1992501213 W W W.spacelabshealthcare.com © 2012 SpacelabsHealthcare Specifications subject to change without notice. M1600-Ju13









elance




Small Monitor. **Big Heart**.

We know a hospital stay is stressful for both patients and their families. We understand how important it is to provide the best possible experience along with the highest level of care. That's why we developed the élance monitor.

Slim and lightweight, this patient-side monitor has been meticulously engineered to meet the needs of caregivers and their patients. Its intuitive design provides the highest level of performance and reliability, supporting the best of care.

	élance 5	élance 5i	élance 5c	élance 7	élance 7i	élance 7o
Patient Type						
Pediatric	•	▼	•	•	▼	•
Adult	•	▼	•	▼	▼	•
Display						
10.2" Widescreen LCD	•	•	•			
12.1" Widescreen LCD				▼	▼	•
Touchscreen Controls	•	▼	•	▼	•	•
800 x 480 resolution	•	▼	•			
1280 x 800 resolution				▼	▼	•
Waveforms	up to 4	up to 5	up to 5	up to 6	up to 6	up to 6
Parameters						
ECG - 3 & 5 Lead	•	•	•	•	▼	•
Resp	•	•	•	•	•	•
NIBP	•	•	•	•	▼	•
SpO ₂						
Spacelabs Std	Opt	Opt	Opt	Opt	Opt	Opt
Masimo	Opt	Opt	Opt	Opt	Opt	Opt
Nellcor	Opt	Opt	Opt	Opt	Opt	Opt
Temp - 2 ch	•	▼	▼	▼	•	•
IBP - 2 ch		•	•		•	•
EtCO2 - Microstream			•			•
Features						
ST Segment Analysis	Opt	Opt	Opt	Opt	Opt	Opt
Enhanced Arrhythmia Analysis	Opt	Opt	Opt	Opt	Opt	Opt
120 Hrs. Trends	•	•	•	▼	▼	•
Ext. 2 Ch Recorder	Opt	Opt	Opt	Opt	Opt	Opt
Networking	Opt	Opt	Opt	Opt	Opt	Opt
Power						
Internal Power Supply	•	▼	▼	▼	▼	•
Li-ion, Internal Battery	•	•	•	•	▼	•
5-Hour Battery Time	•	•	•	•	•	•



REFINED RELIABILITY

élance provides high-performance patient monitoring with essential parameters throughout the care continuum. Advanced design features, such as its fanless technology, enhance reliability.

More than a bedside monitor, elance is a patient-side monitor. Lightweight, its built in handle and simple, quick-release mounting options make it highly mobile.

ROBUST PERFORMANCE

LCD widescreen.

Whether you choose a 10.2" or 12.1" wide flat screen, 5 or 6 waveforms, the sophisticated system architecture and algorithms ensure the highest levels of performance and reliability.

EXCEPTIONAL USER EXPERIENCE

Microsoft® Windows® CE technology makes it easy to network élance monitors directly to a Windows based central station, bringing together information for up to 32 patients seamlessly.

PERFORMANCE WITH STYLE



élance offers a robust feature set to provide the best possible patient care. All essential parameters such as ECG, Respiration, NIBP, SpO₂, and Temp are monitored with precision, and are clearly displayed on the ultra-bright

The élance monitor has an ultra-bright and vivid widescreen display, a touch screen user interface and a simple, single-level menu structure. All of this makes it easier and more intuitive to use. Its contemporary slim design is available in either natural white or elite black.





