# ri-scope® LED high performance for life







# CONTENT

PRODUCT CHARACTERISTICS	03-05
ri-scope® 0T0SC0PES	06
ACCESSORIES	07-09
ri-scope®	10-11
OPHTHALMOSCOPES	10 11
RETINOSCOPES	12
DERMATOSCOPES	13
E.N.T. INSTRUMENTS	14-17
POWER SOURCES HANDLES	18-19
<b>ri</b> -former®	20
WALL DIAGNOSTIC STATION	
ri-scope® SETS	21-27



### ri-scope®LED PREMIUM HAND HELD LED DIA

# PREMIUM HAND HELD LED DIAGNOSTIC INSTRUMENTS.

Consistent light output of white and bright LED over service life of battery for more efficient diagnosis. The new LED / Li-ion technology resulting in more reliable instruments due to significantly longer service life of batteries and LEDs.

### greenefficiency

- More efficient diagnosis by natural LED.
- Low maintenance cost thanks to long LED and battery service lives.



### High-Performance LED illumination - bright light with a nearly unlimited lifetime!

- Available for all **ri-scope**® L instruments and dermatoscopes, except retinoscopes.
- Maintenance-free High-Performance LED technology.
- CRI > 90, colour temperature 4.000 Kelvin.
- Lifetime 100.000 hours compared to 20-30 hours of halogen / xenon lamps.

### Lithium-Ion batteries - light-weight and durable.

- 50 hours operational lifecycle of LED with fully charged Li-Ion battery.
- Rechargeable battery lifetime: up to 1.200 charging cycles.

### rheotronic® – electronic light intensity adjustment for LEDs and light bulbs

- 100% light output after short switch activation.
- Continuously variable light adjustment.
- Automatic safety shut-down after 180 seconds.

### Renowned high performance optics

### **Otoscopes**

- Glass optics with high depth of focus and precise 3-times magnification up to the image margin.
- Reflection minimized, consistent illumination.
- Fiberoptics provide highest light efficiency.

### **Ophthalmoscopes**

- Dust-proof.
- Aspherical condenser lens.
- Coaxial observational and illuminational light beams .
- Reflection-reduced view even with small pupils.



### ri-scope<sup>®</sup>LED LIGHT AND PERFORMANCE LIKE NEVER BEFORE



### Lithium-ion battery - The power plus.

Memory effect and self-discharge are no match: the lightweight lithium-ion battery used in the **ri-scope**<sup>®</sup> L has an unsurpassed lifetime – with higher loading capacity and sustained high-power performance, even after well over 1.000 charge cycles.



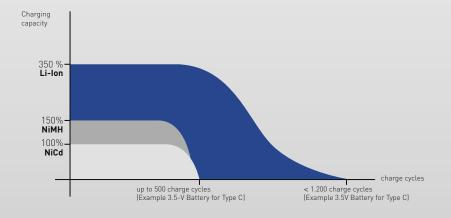
LED technology - performance for life.

Next Generation LED Illumination - Performance for life.

Available in ri-scope® L instruments and ri-former® modular wall stations.

Nearly unlimited lifetime with the highest luminosity: these advantages make the LED technology used with the **ri-scope**® L so unique. Moreover, the lamp inside the **ri-scope**® L never gets hot, provides true-colour and even illumination of the area under examination and is practically guaranteed never to fail, in contrast to conventional halogen or xenon lamps.

- Maintenance-free High-Performance LED technology low running cost.
- CRI > 90, colour temperature 4.000 Kelvin excellent colour rendering close to natural daylight conditions for more efficient diagnosis.
- LED's aligned with optical systems in instrument heads homogenous light distribution across the field of view without reflections or shadows.
- Designed for optimal heat dissipation longer lifetime and brilliant illumination over the entire lifespan of the LED (100.000 hrs).
- High energy efficiency three-times longer operation time than with conventional XL illumination.





# CENTREPIECES OF THE ri-scope® PIONEERING ADVANTAGES

### **LED** illumination

For uniform illumination of the examination field with pure white light (4.000 K). The LED illumination shows colours as they really are. Helpful for efficient diagnostics plus an almost unlimited service life.



• Low maintenance costs thanks to long LED and battery service lives. Whilst the service life of a xenon light source is only approx. 20 hours, LED burns up to 100.000 hours, i.e. more than 3 years at a go.

Its optimum values in all these fields make the **ri-scope®** a pioneering hand-held instrument for flexible diagnosis.





### **Bulb service lives**





# ri-scope® L OTOSCOPES PREMIUM OTOSCOPES WITH GLASS OPTICS AND LED / LI-ION TECHNOLOGY

### ri-scope®L1

The inexpensive basic model with reduced-reflection, direct illumination (without specula ejection device)

without anti-theft device XL 2.5 V **No. 10562** 

XL 3.5 V **No. 10563** 

- Direct illumination with 2.5 V xenon, or 3.5 V xenon lamp.
- Bi-directional swivelling optical glass with 3-fold magnification, optional available with operation lens with 4-fold magnification.
- Metal fitting for **e-scope**®/**ri-mini**®/**pen-scope**® specula, compatible with specula by other well-known manufacturers.
- Suitable for pneumatic tests (supplied without ball).
- Large selection of power sources: handy and stable handles, practical chargers and well-conceived diagnostic stations.

with anti-theft device XL 3.5 V No. 10563-301

### ri-scope®L2

The inexpensive F.O. model with 2.5 V/3.5 V xenon or 3.5 V LED lights (without specula ejection device).

without anti-theft device

XL 2.5 V **No. 10564** XL 3.5 V **No. 10580** LED 3.5 V **No. 10565** 

- Fiberoptics for optimal beaming and transmission of the light.
- Bi-directional swivelling, sealing optical glass with 3-fold magnification.
- Optional operation lens with 4-fold magnification available.
- Metal fitting for **e-scope**® / **ri-mini**® / **pen-scope**® specula, compatible with specula by other well-known manufacturers.
- With integrated F.O. throat illuminator
- Suitable for pneumatic tests (supplied without ball)
- Large selection of power sources: handy and stable handles, practical chargers and well-conceived diagnostic stations

with anti-theft device XL 3.5 V **No. 10580-301** LED 3.5 V **No. 10565-301** 

### ri-scope®L3

The high-end F.O. version with 2.5 V/3.5 V Xenon or 3.5 V LED illumination, specula ejection device and operation lens.

without anti-theft device

XL 2.5 V **No. 10566** XL 3.5 V **No. 10581** LED 3.5 V **No. 10567** 

with anti-theft device

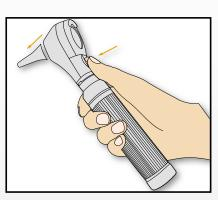
XL 3.5 V **No. 10581-301** 

LED 3.5 V No. 10567-301

- Fiberoptics for optimal beaming and transmission of the light.
- Bi-directional swivelling optical glass with 3-fold magnification.
- Operation lens with 4-fold magnification and glass mini optic ease the insertion of instruments.
- With integrated F.O. throat illuminator
- Easy-to-operate **SpecEjec**® specula ejection device at the rear side of the otoscope to avoid contamination.
- Fitting for ri-scope® specula and enlarged conduit for instruments.
- Suitable for pneumatic tests (supplied without ball).
- Large selection of power sources: handy and stable handles, practical chargers and well-conceived diagnostic stations.



JIUSCUPI



The SpecEjec® device enables touchless ejection of used ear specula for hygienic and simplified handling.





# SIMPLE HANDLING SPECULAS FOR ri-scope®

### Reusable specula for L1/L2

- Selection of different sizes: 2 mm, 2.5 mm, 3 mm, 4 mm und 5 mm.
- Made of black plastic.
- Each speculum is labelled by size.
- Sterilization at 134°C / 273.2 F for 10 minutes in steam sterilizer or disinfection by conventional means possible.
- Delivered in a poly bag.

2.0 mm/10 items 2.5 mm/10 items 3 mm/10 items 4 mm/10 items 5 mm/10 items **No. 10775 No. 10779 No. 10783 No. 10789 No. 10795** 





### Disposable specula for L1/L2

- For single use.
- An especially hygienic option for the prevention of cross-contamination.
- Made of black plastic.
- Delivered in a poly bag.

2 mm

**No. 10772-532** 100 items **No. 10773-532** 500 items **No. 10774-532** 1000 items

3 mm

**No. 10772-533** 100 items **No. 10773-533** 500 items **No. 10774-533** 1000 items

5 mm

**No. 10772-535** 100 items **No. 10773-535** 500 items **No. 10774-535** 1000 items

2.5 mm

**No. 10772-531** 100 items **No. 10773-531** 500 items **No. 10774-531** 1000 items

4 mm

**No. 10772-534** 100 items **No. 10773-534** 500 items **No. 10774-534** 1000 items



### Reusable specula for L3

- Specially developed for use with the **SpecEjec®** option, absolutely reliable handling.
- The 9-mm speculum is suitable for use as a nasal speculum.
- Selection of different sizes: 2 mm, 3 mm, 4 mm, 5 mm und 9 mm.
- Delivered in a poly bag.
- Each speculum is labelled by size.
- For repeat use.
- Sterilization at 134°C / 273.2 F C for 10 minutes in steam sterilizer or disinfection by conventional means possible.
- Made of black plastic.

2 mm/10 items 3 mm/10 items 4 mm/10 items 5 mm/10 items 9 mm/10 items No. 10800-532 No. 10800-533 No. 10800-534 No. 10800-535 No. 10800-539





### Disposable specula for L3

- For single use.
- An especially hygienic option for the prevention of cross-contamination.
- Made of black plastic.
- Delivered in a poly bag.

### 2 mm

**No. 10801-532** 100 items **No. 10802-532** 500 items **No. 10803-532** 1000 items

### 4 mm

**No. 10801-534** 100 items **No. 10802-534** 500 items **No. 10803-534** 1000 items

### 9 mm

**No. 10801-539** 100 items **No. 10802-539** 500 items **No. 10803-539** 1000 items

### 3 mm

**No. 10801-533** 100 items **No. 10802-533** 500 items **No. 10803-533** 1000 items

### 5 mm

**No. 10801-535** 100 items **No. 10802-535** 500 items **No. 10803-535** 1000 items

### No. 11449



### Operation lens

For  ${\bf ri\text{-}scope}^{\tt @}L$  otoscope

- Optical Glass and small inner diameter for insertion of instruments.
- 4-fold magnification.
- with pin connector

### No. 10960



### Ball for pneumatic test

For all **Riester** otoscopes.

- for the diagnosis of disorders of the middle ear.
- The ear drum can be examined optimally for by producing pressure.
- no connector included because side-release buckle is integrated into otoscope.

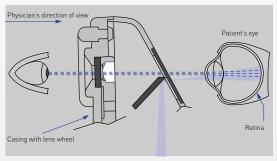




## $\textbf{ri}\text{-}scope^{\textbf{@}}\, L\, \textbf{OPHTHALMOSCOPES}$ **PRODUCT RANGE**

### Optical path

Corneal and iris reflexes are avoided by separation of the parallel observation and illumination beams (Gull strand's principle). The illuminated retinal area is fully visible – even with narrow pupils. Optimum conditions are achieved for ophthalmological examinations.



### Dioptre disc

Corrective lenses L1/L2 Corrective lenses L3

D+ 1-10 | 12 | 15 | 20 | 40 D- 1-10 | 15 | 20 | 25 | 30 | 35

D+ 1- 45 in single steps D- 1- 44 in single steps









### **Apertures L3**

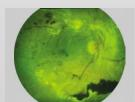








Pathological fundus



Polarization filte

Polarization filter

Fundus with red free filter



### ri-scope® L OPHTHALMOSCOPES

Premium-Class Direct Ophthalmoscope with renowned high-performance optics and LED / Li-Ion technology.

### ri-scope®L1

The inexpensive basic model with all the important basic functions.

without anti-theft device XL 2.5 V **No. 10568** XL 3.5 V **No. 10569** LED 3.5 V No. 10569-203

with anti-theft device

XL 3.5 V No. 10569-301

LED 3.5 V No. 10594-301

- Dioptre wheel with 29 corrective lenses Plus 1-10, 12, 15, 20, 40 Minus 1-10, 15, 20, 25, 30, 35
- Easy-to-operate aperture hand-wheel with semi-circle, Small/medium/large circle fixation star, slit and red-free filter with contrast-enhancing effect.
- Includes filter wheel engageable for all apertures with symbol display, red-free filter.
- Optimized high-performance optics with aspherical condenser lens.
- Parallel beam path.
- Dust-proof.
- Large selection of power sources: handy and stable handles, practical chargers and well-conceived diagnostic stations.

### ri-scope<sup>®</sup>L2

The enhanced basic model with separately engageable red-free, blue and polarization filters for each aperture.

without anti-theft device XL 2.5 V **No. 10570** XL 3.5 V **No. 10571**  • Dioptre wheel with 29 corrective lenses Plus 1-10, 12, 15, 20, 40 Minus 1-10, 15, 20, 25, 30, 35

LED 3.5 V No. 10571-203

• Easy-to-operate aperture hand-wheel with semi-circle, small/medium/large circle, fixation star, and slit.

with anti-theft device XL 3.5 V **No. 10571-301** LED 3.5 V No. 10595-301

- Includes filter wheel engageable for all apertures with symbol display, red-free filter, blue filter and polarization filter.
- Optimized high-performance optics with aspherical condenser lens.
- Parallel beam path.
- Dust-proof.
- Large selection of power sources: handy and stable handles, practical chargers and well-conceived diagnostic stations

### ri-scope®L3

The maximized model with additional focussing device and 89 single-step dioptre values.

without anti-theft device XL 2.5 V **No. 10572** XL 3.5 V **No. 10573** LED 3.5 V No. 10573-203

- Corrective lenses for 89 dioptre values Plus 1-45 in single steps, Minus 1-44 in single
- Easy-to-operate aperture hand-wheel with semi-circle, small/medium/large circle, fixation star, slit and grid.
- Includes filter wheel engageable for all apertures with symbol display, red-free filter, blue filter and polarization filter.
- Focussing device with zero retention force for the quick correction of ametropias.
- Dust-proof.
- Large selection of power sources: handy and stable handles, practical chargers and well-conceived diagnostic stations.

with anti-theft device XL 3.5 V **No. 10573-301** LED 3.5 V No. 10596-301



# ri-scope® RETINOSCOPES PRODUCT RANGE

### ri-scope® retinoscope (skiascope)

Slit without anti-theft device HL 2.5 V **No. 10543** XL 3.5 V **No. 10544** 

with anti-theft device XL 3.5 V No. 10544-301

Spot without anti-theft device HL 2.5 V No. 10545 XL 3.5 V No. 10546

with anti-theft device XL 3.5 V No. 10546-301

- The **ri-scope**® retinoscope (skiascope) measures the refractive power of the eye. Refractive flaws, such as near- and far-sightedness, as well as astigmatism can be detected and diagnosed.
- With XL 3.5 V xenon lamp or HL 2.5 V halogen lamp.
- Two models are available:
  - The spot-light retinoscope projects a circular light beam.
  - The slit-light retinoscope with a light beam in the form of a line, simplifies detection and diagnosis of astigmatic refractive flaws.

The reflex in the form of a line is moved vertically to the axis across the pupils of the patient with a slight oscillating movement. A shadow moves in the same or opposite direction.

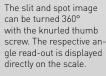
Co-movement (plus lines): The patient is far-sighted.

Counter-movement (minus lines): The patient is near sighted.

- Easy to operate with knurled thumb screw. The line and spot image can be focussed with the controls and turned 360°, angle read-out displayed on the integrated scale.
- Holder for hanging and placement of the fixation card into position for dynamic retinoscopy.
- Delivered with two fixation cards. The patient's eye can adjust optimally to the distance to the retinoscope.
- Integrated eyeglass protection.
- Bayonet fitting for quick and secure attachment to the handle.
- Dust-proof, very sturdy and light casing made of impact-resistant ABS plastic.
- Bulbs can be quickly replaced at the base of the instrument head.
- Large selection of power sources: handy and stable handles, practical chargers and well-conceived diagnostic stations.





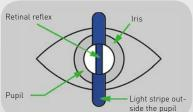




The **ri**-scope® retinoscope (skiascope) is available with circular light beam or light beam in the form of a line.



The fixation cards may be placed on the holder and be attached.



Co-movement Far-sightedness



Counter- movement Near-sightedness



Line outside the axis Astigmatism







### ri-scope® DERMATOSCOPES PRODUCT RANGE

### ri-derma dermatoscopes

without anti-theft device XL 2.5 V **No. 10550** XL 3.5 V **No. 10551** LED 3.5 V No. 10577

with anti-theft device XL 3.5 V No. 10551-301 LED 3.5 V No. 10577-301

Dermatoscopic oil Four 12.5 ml glass vials No. 10970

Today skin cancer is a commonly occurring disease, which can often be diagnosed and treated at an early stage. The ri-derma dermatoscope offers physicians and specialists a reliable method of dermatoscopic screening and early identification of malignant melanomas. Proven epiluminescence microscopy allows melanocytic and non-melanocytic structures to be distinguished and enables precise observation of changes in skin pigmentation.

- Illumination of the examination field with 3.5 V LED illumination and/or 2.5 V XL xenon. illumination resembles natural daylight.
- 10-fold magnification of the structure of the skin with focussing, achromatic lens.
- Two different skin-friendly and sterilizable contact plates are available:
  - with scale from 0 10 mm for exact measurement of pigmented skin lesions,
- Bulbs can be quickly replaced at the base of the instrument head.
- Stable casing of black chrome-plated metal, dustproof.
- Practical eyeglass protection.
- Bayonet fitting for quick and secure attachment of the instrument head to the handle.
- Large selection of power sources: handy and stable handles, practical chargers and well-conceived diagnostic stations.
- Large selection of **ri-derma** sets at especially attractive prices.
- All of the power sources can be combined with the high-quality Riester ri-derma
- Developed and manufactured in Germany.





without scaling



The bulb can be quickly replaced at the base of the instrument head.



with scaling 0 - 10 mm



Focussing device with eyeglass protection.



Dermatoscopic oil



Bayonet fitting for securely fastening **ri-derma** to the handle



### ri-scope® E.N.T. INSTRUMENTS

### Operation otoscope Human

without anti-theft device HL 2.5 V **No. 10560** XL 3.5 V **No. 10561** 

with anti-theft device

XL 3.5 V No. 10561-301

- $\bullet~$  HL 2.5 V halogen or 3.5 V XL xenon lamp.
- Swivelling lens with 2.5-fold magnification.
- Adjustable speculum holder can be fixed in any position.
- Open design for unhindered use during examination and operation.
- Bayonet fitting for quick and secure attachment to the handle.
- OP otoscope made of metal and speculum holder made of impact-resistant plastic for long service life.
- Bulbs can be quickly replaced on the front of the otoscope.



### Specula for ri-scope® 0.P. otoscope

1 pc. 2 mm **No. 10460** 1 pc. 3 mm **No. 10461** 

1 pc. 4 mm **No. 10462** 

1 pc. 5 mm **No. 10463** 

Nasal specula 1 pc. 9 mm **No. 10464** 

- Stable and durable plastic specula with metal attachment for repeat use.
- Can be sterilized at 134° C for 10 minutes in steam sterilizer.
- Selection of different sizes: 2 mm, 3 mm, 4 mm, 5 mm and 9 mm.
- The 9-mm speculum is suitable for use as a nasal speculum.
- Each speculum is labelled by size.
- Delivered in a poly bag.



### F.O. tongue blade holder

without anti-theft device XL 2.5 V No. 10534 XL 3.5 V No. 10535 LED 3.5 V No. 10574

with anti-theft device XL 3.5 V No. 10535-301 LED 3.5 V No. 10574-301

- $\bullet~$  With XL 2.5 V, XL 3.5 V xenon lamps or 3.5 V LED
- High-quality fiberoptic lightwave conductor for optimal beaming and transmission of the light. In combination with the lamp this provides cool examination light similar to daylight.
- Slide attachment for fixing and detaching wooden tongue depressors for a firm hold.
- Bayonet fitting for quick and secure attachment to the handle.
- Sturdy, very light casing made of ABS plastic for a long service life.
- Bulbs can be quickly replaced at the base of the instrument head.





### F.O. nasal speculum

without anti-theft device XL 2.5 V **No. 10536** XL 3.5 V **No. 10537** LED 3.5 V **No. 10575** 

with anti-theft device XL 3.5 V **No. 10537-301** LED 3.5 V **No. 10575-301** 

- With XL 2.5 V or 3.5 V xenon lamps or 3.5 V LED.
- High-quality fiberoptic lightwave conductor for optimal beaming and transmission of the light. In combination with the lamp this provides cool examination light similar to daylight.
- Swivelling and removable lens with 2.5-fold magnification.
- Slow and controlled expansion of the speculum by turning on the screw adjuster, fast expansion by pressing down on the screw adjuster.
- Bayonet fitting for quick and secure attachment to the handle.
- Impact resistant casing made of glass-fibre reinforced plastic.
- Bulbs can be quickly replaced at the base of the instrument head.



### F.O. light conductor

without anti-theft device XL 2.5 V **No. 10538** XL 3.5 V **No. 10539** LED 3.5 V **No. 10576** 

with anti-theft device XL 3.5 V **No. 10539-301** LED 3.5 V **No. 10576-301** 

- With XL 2.5 V or 3.5 V xenon lamps or 3.5 V LED.
- High-quality fiberoptic lightwave conductor for optimal beaming and transmission of the light.
   Best illumination of throat and laryngeal areas.
- Bayonet fitting for quick and secure attachment to the handle.
- Chrome-plated metal, durable and sturdy.
- Bulbs can be quickly replaced at the base of the instrument head.



### Laryngeal mirrors for F.O. tongue blade holder

1 pair **No. 10447** 

- Two laryngeal mirrors No. 3 (Ø 20 mm / 0.79 in) and No. 4 (Ø 22 mm / 0.87 in) for illumination and mirroring of laryngeal area.
- Easily attached to the light conductor.





# ri-scope®

**Riester** LED's, XL xenon and HL halogen lamps bring more light into the diagnosis. They always ensure optimal illumination of the area under examination. The latest technology provides illumination that is similar to daylight.

### XL/HL 2.5 V lamps

### XL 2.5 V xenon lamp

For **ri-scope**® Otoscope L1 Pack contains 6 units

### No.10489

No.10600

No.10602

No.10605

No.10615

No.10620



### XL 2.5 V xenon lamp

For **ri-scope**® F.O. OtoscopeL2/L3, Light conductor, nasal speculum and tongue blade holder. Pack contains 6 units

### Riester 2,5V XL 10600

### HL 2.5 V halogen lamp

For **ri-scope**® operation otoscope human Pack contains 6 units

### Riester 2.5V HL 10602

### XL 2.5 V xenon lamp

For **ri-scope**® ophthalmoscope L1/L2/L3 and **ri-derma**. Pack contains 6 units



### HL 2.5 V halogen lamp

For **ri-scope**® retinoscope slit lamp Pack contains 6 units



### HL 2.5 V halogen lamp

For **ri-scope**® retinoscope spot lamp Pack contains 6 units

### Riester 2.5V XL 10620



### $2.5\ V\ /\ 3.5\ V\ LED\ /\ XL\ 3.5\ V\ Xenon\ Lamps$

<b>LED 2.5 V</b> For <b>ri-scope</b> ® otoscope L2/L3/, <b>ri-derma</b>	No.10626	
Pack contains 1 unit		
<b>LED 2.5 V</b> For <b>ri-scope</b> ® ophthalmoscope L1/L2/L3 Pack contains 1 unit	No.10624	
LED 3.5 V	No.10627	
For <b>ri-scope</b> ® ophthalmoscope L1/L2/L3 Pack contains 1 unit		
<b>LED 3.5 V</b> For <b>ri-scope</b> ® otoscope L2/L3, <b>ri-derma</b> , Light conductor, nasal speculum and tongue blade holder. Pack contains 1 unit	No.10625	
XL 3.5 V xenon lamp	No.10487	-
For <b>ri-scope</b> ® otoscope L1 Pack contains 6 units	110.10407	
XL 3.5 V xenon lamp For ri-scope® F.O. otoscope L2/L3, ri-derma, Light conductor, nasal speculum and tongue blade holder. Pack contains 6 units	No.10607	Section 10000T
XL 3.5 V xenon lamp For ri-scope® ophthalmoscope L1/L2/L3, ri-derma. Pack contains 6 units	No.10608	ALL POSOS
XL 3.5 V xenon lamp For ri-scope® operation otoscope human Pack contains 6 units	No.10609	43 450 D
XL 3.5 V xenon lamp For ri-scope® retinoscope slit lamp Pack contains 6 units	No.10610	X 10010
XL 3.5 V xenon lamp For ri-scope® retinoscope spot lamp Pack contains 6 units	No.10611	XL 10611



# ri-scope® POWER SOURCES

The **Riester ri-scope®** line includes a large selection of high-quality and long-lasting power sources. The 230-V or 120-V instruments shown here are standard versions. If you require other voltages or specialized plugs for your country, we request that you make this information available to us when inquiring or ordering.

### Handles

Handy **Riester**-handles with continuously adjustable **rheotronic**® for regulating light intensity are the basis for a safe examination. The well-conceived ergonomically plug and battery handles guarantee comfortable handling.

- Solid metal handles, black chrome-plated.
- Practical bayonet fitting for quickly switching instrument heads.
- Batteries are easy to replace at the base of the handle.
- For 3.5 V and 2.5 V **ri-scope**® and **ri-derma** instrument heads.

### Battery handles Type C

for alkaline battery, for Li-ion battery

No. 10670

- Handle diameter: 28 mm.
- Easy to charge with new plug-in charger or ri-charger®L
- With rheotronic®
- Without batteries

### Batteries

Alkaline battery Type C (2 pieces)	No. 10686	2.5 V
Li-ion battery <b>ri-accu®</b> L	No. 10691	3.5 V
Li-ion battery <b>ri-accu®</b> L		
for plug-in charger	No. 10694	3.5 V



for alkaline battery, for Li-ion battery

No. 10642

### **Battery handles Type AA**

- Handle diameter: 19 mm
- Easy to charge in the ri-charger®L base
- With rheotronic®
- Without batteries

### Batteries

Alkaline battery Type C (4 pieces) No. 10685 2.5 VLi-ion battery ri-accu $^{\circ}$  L No. 10690 3.5 V





**HANDLES** 

### **CHARGING BASES**

ri-charger®L is the perfect charging base for all rechargeable handles, Type C/AA.

- Table or wall model
- Practical storage container for two replacement lamps and ear specula.
- Charging status displayed on the device:
   Yellow: charging in progress.
   Green: charging completed.

No. 10705 230 V No. 10706 120 V

### ri-charger®L

complete, with wall holder

 for all rechargeable handles with Li-Ion batteries 3.5 V (10690+10691)



### Plug-in charger

- Plug-in charger for 3.5 V Li-ion rechargeable batteries .
- Wide-range plug-in charger (120 V 240 V).
- Large selection of different power plugs on request.
- Also available with 3.5 V ri-accu® L rechargeable Li-ion battery included.
- Latest charging technology (less than 3 hours charging time).
- Up to 9 hrs operating time (LED) when fully charged.

No. 10707

Plug-in charger FOR Li-Ion rech. battery 3.5 V **ri-accu®** L (10694) for battery handle type C, with EU-plug

No. 10708

Plug-in charger WITH Li-Ion rech. battery 3.5 V **ri-accu**® L (10694) for battery handle type C, with EU-plug





### **ri**-former®

### THE MODULAR DIAGNOSTIC SYSTEM



ri-former® LED – the modular diagnostic system by Riester – optimal flexibility for hospitals and medical practices.

The diagnostic station modules can be combined individually to suit the requirements and location. Thanks to its innovative design it is variably extendable to the right and the left. The basic **ri-former**® module is available with one handle and can be supplemented with up to 4 more handle modules. The advantages of the **ri-former**® system can be seen in its versatile combination of options. With its centralized electrical power supply, the **ri-former**® offers the reliability required for the hectic day-to-day atmosphere of hospitals and medical practices. This guarantees cost savings and eliminates the need for batteries and rechargeable batteries, which is good for the environment.

### Now also available with mobile stand or as an anesthesia model for fixation on rail systems.

- Blood pressure options
  - Fully automated clinical-grade blood pressure monitor (**ri-medic**)
  - Clock aneroid (big ben®)
- Thermometry options
  - Predictive probe thermometer (RPT-100)
  - Infra-red tympanic thermometer ( ri-thermo®N)
- LED illumination for otoscopes and 3.5 V xenon illumination for ophthalmological instruments supply daylight conditions.
- The handles automatically switch on or off when removing or replacing them in the handle unit; this saves energy and increases the service life of the lamps.
- Non-slip, ergonomically designed handles with **rheotronic**: the handle enables continuously adjustable brightness as well as manual switching on and off.
- Developed and manufactured in Germany.

For **ri-former**<sup>®</sup> instrument heads with anti-theft device option, please see pages 6, 11 – 15. For all other options, please see separate **ri-former**<sup>®</sup> brochure.





### ri-scope® SETS



Instrument sets for E.N.T., ophthalmoscopy/retinoscopy and dermatology. The basic sets are delivered without batteries, **ri-accu**®L / **ri-charger**®L / plug-in charger. These accessories must be ordered separately. Due to the variety of possible instrument combinations, we show only a portion of all the instrument options in set form. We are happy to provide information on individualized product combinations upon request

- Both 2.5V and 3.5V instruments are equipped with either XL xenon lamps or LEDs.
- All sets are supplied in a deluxe hard case with safety catches.
- Easy replacement of instrument heads thanks to bayonet fitting.

### ri-scope® L otoscope

- Tubes with 4 black, reusable ear specula sizes 2 5 mm and each with 3 black 2.5-mm (L1/L2) or 2-mm (L3) and 4-mm disposable ear specula.
- Operation lens with 4-fold magnification included only in L3.
- Deluxe hard case with safety catch.
- One spare lamp, for Xenon sets only.



# Battery handle, Type AA with rheotronic®

For 2 alkaline batteries Type AA

**No. 3705** L1 XL 2.5 V **No. 3706** L2 XL 2.5 V

**No. 3708** L2 LED 2.5 V **No. 3709** L3 LED 2.5 V

For **ri-accu**® L

**No. 3707-550** L1 XL 3.5 V **No. 3708-550** L2 LED 3.5 V **No. 3709-550** L3 LED 3.5 V

# Battery handle, Type C with rheotronic®

For 2 alkaline batteries Type C

No. 3700 L1 XL 2.5 V No. 3716 L2 XL 2.5 V No. 3701 L3 XL 2.5 V

**No. 3703** L2 LED 2.5 V **No. 3704** L3 LED 2.5 V

For **ri-accu®** L

**No. 3702-550** L1 XL 3.5 V **No. 3703-550** L2 LED 3.5 V **No. 3704-550** L3 LED 3.5 V



### ri-scope® L Ophthalmoscopes

- Deluxe hard case with safety catch.
- Separate magnifying glass with 5-fold magnification.
- One spare lamp, for Xenon sets only.



# Battery handle, Type AA with rheotronic®

For 2 alkaline batteries Type AA

No. 3727 L1 XL 2.5 V

For **ri-accu**® L

**No. 3728-550** L1 XL 3.5 V **No. 3814-203** L2 LED 3.5 V **No. 3815-203** L3 LED 3.5 V Battery handle, Type C with rheotronic®

For 2 alkaline batteries Type C

**No. 3722** L1 XL 2.5 V **No. 3723** L2 XL 2.5 V

For ri-accu® L

No. 3724-550 L1 XL 3.5 V No. 3811-203 L2 LED 3.5 V No. 3812-203 L3 LED 3.5 V

### ri-scope® L otoscope/ophthalmoscope

- Tubes with 4 black, re-usable ear specula sizes 2 5 mm and each with 3 black 2.5-mm (L1/L2) or 2-mm (L3) and 4-mm disposable ear specula.
- Operation lens with 4-fold magnification available only with L3.
- Deluxe hard case with safety catch.
- Two spare lamps, for Xenon sets only.



# Battery handle, Type AA with rheotronic®

For 2 alkaline batteries Type AA

No. 3747

L2 Oto./L1 Oph. XL 2.5 V

No. 3748-203

L2 Oto./L1 Oph. LED 2.5 V

For **ri-accu**® L **No. 3818-203** 

L2 Oto./L1 Oph. LED 3.5 V

Battery handle, Type C with rheotronic®

For 2 alkaline batteries Type C

No. 3743

L1 XL 2.5 V

No. 3745

L3 Oto./L2 Oph. XL 2.5 V

No. 3746-203

L3 Oto./L2 Oph. LED 2.5 V

For **ri-accu**® L

No. 3744-550

L1 XL 3.5 V

No. 3817-203

L3 Oto./L2 Oph. LED 3.5 V



### ri-scope® E.N.T.

ri-scope® F.O. otoscope, nasal speculum and F.O. tongue blade holder

- Replacement bulb for ri-scope® F.O. otoscope, F.O. nasal speculum and F.O. tongue blade holder
- Tubes with 4 black, re-usable ear specula sizes 2 5 mm and each with 3 black 2.5-mm (L1/L2) or 2-mm (L3) and 4-mm disposable ear specula.
- Operation lens with 4-fold magnification included only with L3.
- Deluxe hard case with safety catch.
- One spare lamp, for Xenon sets only.



### Battery handle, Type C with rheotronic®

For 2 alkaline batteries Type C

**No. 3759** L3 XL 2.5 V **No. 3760** L3 LED 2.5 V

For ri-accu® L

No. 3760-550 L3 XL 2.5 V

### ri-scope® praktikant

**ri-scope**® F.O. otoscope, F.O. nasal speculum, F.O. tongue blade holder and F.O. bent-arm illuminator

- Tubes with 4 black, re-usable ear specula sizes 2 5 mm and each with 3 black 2.5-mm (L1/L2) or 2-mm (L3) and 4-mm disposable ear specula.
- Operation lens with 4-fold magnification included only with L3.
- Two laryngeal mirrors No. 3 and No. 4.
- Deluxe hard case with safety catch.
- One spare lamp, for Xenon sets only.



### Battery handle, Type C with rheotronic®

For 2 alkaline batteries Type C

**No. 3765** L3 XL 2.5 V

**No. 3766** L3 LED 2.5 V

For **ri-accu**®L

No. 3766-550 L3 LED 3.5 V



### ri-scope® perfect

ri-scope® F.O. otoscope, ophthalmoscope and F.O. tongue blade holder

- Replacement bulb for **ri-scope**® F.O. otoscope, F.O. tongue blade holder.
- Replacement bulb for **ri-scope**® ophthalmoscope.
- Tubes with 4 black, re-usable ear specula sizes 2 5 mm and each with 3 black 2.5-mm (L1/L2) or 2-mm (L3) and 4-mm disposable ear specula.
- Operation lens with 4-fold magnification included only with L3.
- Deluxe hard case with safety catch.
- Two spare lamps, for Xenon sets only.

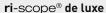


For 2 alkaline batteries Type C

**No. 3753** L3 Oto./L2 Oph. XL 2.5 V **No. 3754** L3 Oto./L2 Oph. LED 2.5 V

For ri-accu® L

**No. 3819-203** L3 Oto./L2 Oph. LED 3.5 V **No. 3754-550** L3 Oto./L2 Oph. LED/XL 3.5 V



**ri-scope**® F.O. otoscope, ophthalmoscope, F.O. nasal speculum, F.O. tongue blade holder and F.O. bent-arm illuminator

- Tubes with 4 black, re-usable ear specula sizes 2 5 mm and each with 3 black 2.5-mm (L1/L2) or 2-mm (L3) and 4-mm disposable ear specula.
- Two laryngeal mirrors No. 3 and No. 4.
- Deluxe hard case with safety catch.
- Two spare lamps, for Xenon sets only.

### Battery handle, Type C with rheotronic®

For 2 alkaline batteries Type C

**No. 3771** L3 Oto./L2 Oph. XL 2.5 V

**No. 3772** L3 Oto./L2 Oph. LED 2.5 V

For ri-accu® L

**No. 3820-203** L3 Oto./L2 Oph. LED 3.5 V

No. 3772-550 L3 Oto./L2 Oph. LED/XL 3.5 V





### ri-scope® slit/spot retinoscope

- Two fixation cards for dynamic retinoscopy.
- Deluxe hard case with safety catch.
- One spare lamp.

### Battery handle, Type C with rheotronic®

For 2 alkaline batteries Type C

**No. 3410** Slit HL 2.5 V **No. 3430** Spot HL 2.5 V

For **ri-accu**® L

No. 3782-550 Slit XL 3.5 V No. 3787-550 Spot XL 3.5 V





### ri-vision with spot retinoscope

**ri-scope**® Retinoscope with spot lamp and ophthalmoscope L2

- Two fixation cards for dynamic retinoscopy.
- Two spare lamps.

### Battery handle, Type C with rheotronic®

For 2 alkaline batteries Type C

No. 3799 HL 2.5 V

For **ri-accu**®L

**No. 3801-550** XL 3.5 V





### **ri**-derma

- Two sterilizable contact plates, with and without scaling.
- Deluxe hard case with safety catch.
- One spare lamp, for Xenon sets only.

### Battery handle, Type C with rheotronic®

For 2 alkaline batteries Type C

**No. 3390** XL 2.5 V **No. 3777** LED 2.5 V

For ri-accu®L

**No. 3777-550** LED 3.5 V





